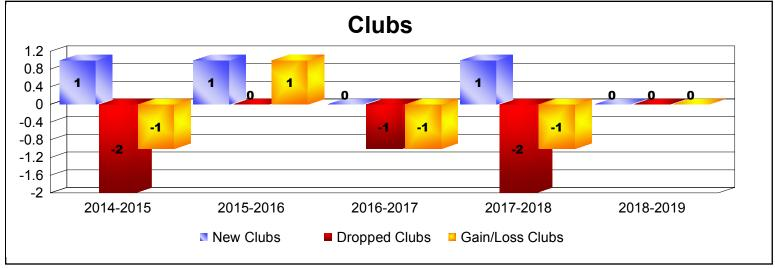
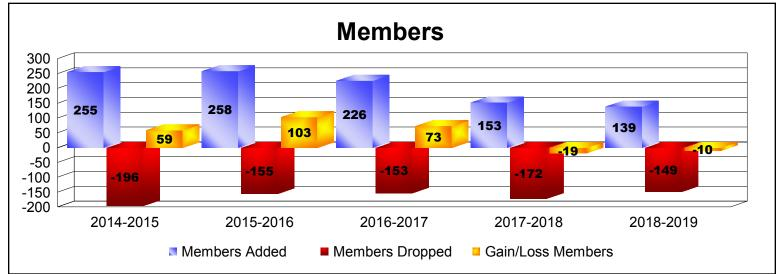
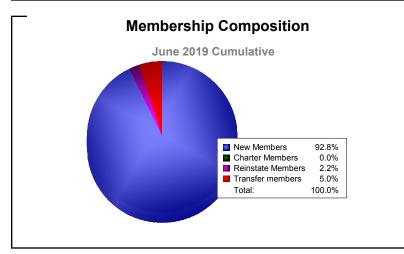
District 337 E

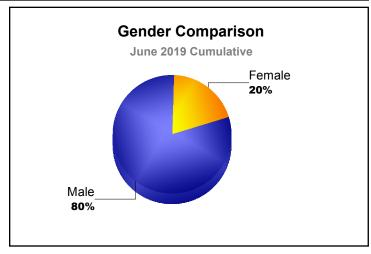
As of June 2019 Cumulative

Year	New Clubs	Dropped Clubs	Gain/ Loss Clubs	New Members	Charter Members	Reinstate Members	Transfer Members	Total Member Added	Total Members Dropped	Gain/ Loss Members
2014-2015	1	-2	-1	179	54	4	18	255	-196	59
2015-2016	1	0	1	226	23	7	2	258	-155	103
2016-2017	0	-1	-1	221	5	0	0	226	-153	73
2017-2018	1	-2	-1	130	21	2	0	153	-172	-19
2018-2019	0	0	0	129	0	3	7	139	-149	-10
Average	1	-1	0	177	21	3	5	206	-165	41









MBR0065 Page 1 of 1 10/3/2019 3:09:42PM